Avoid Fake Montessori Material

Internet searches for "Montessori" mostly lead to inauthentic material that mimics some aspect of real Montessori equipment.

Fake material damages your child's educational development.

Colors Require Consistency

Never present capital letters to a child who cannot read

Correct



Incorrect





Colors should be muted, not bright.

Sandpaper Letters

A child's first introduction to letters and letter sounds

Correct





Never teach with capital letter blocks.

Avoid Cheap Plastic Furniture

Bone density and skeletal development happen in childhood

Incorrect Chair and Table

If your child slouches, the furniture needs to be upgraded. Do you see how the child's slouch matches the curve in the chair? Do you see how the table is too high?



Movable Alphabet

Early childhood is NOT the time for cheap imitations

Correct





More is NOT Better

Did you buy it? Toss it.

NO.

Toss anything that looks like this.

Question: Why is "sofa" not a phonetic word?



Harmful Material

This work is taken straight from failing PUBLIC schools.

NO!!

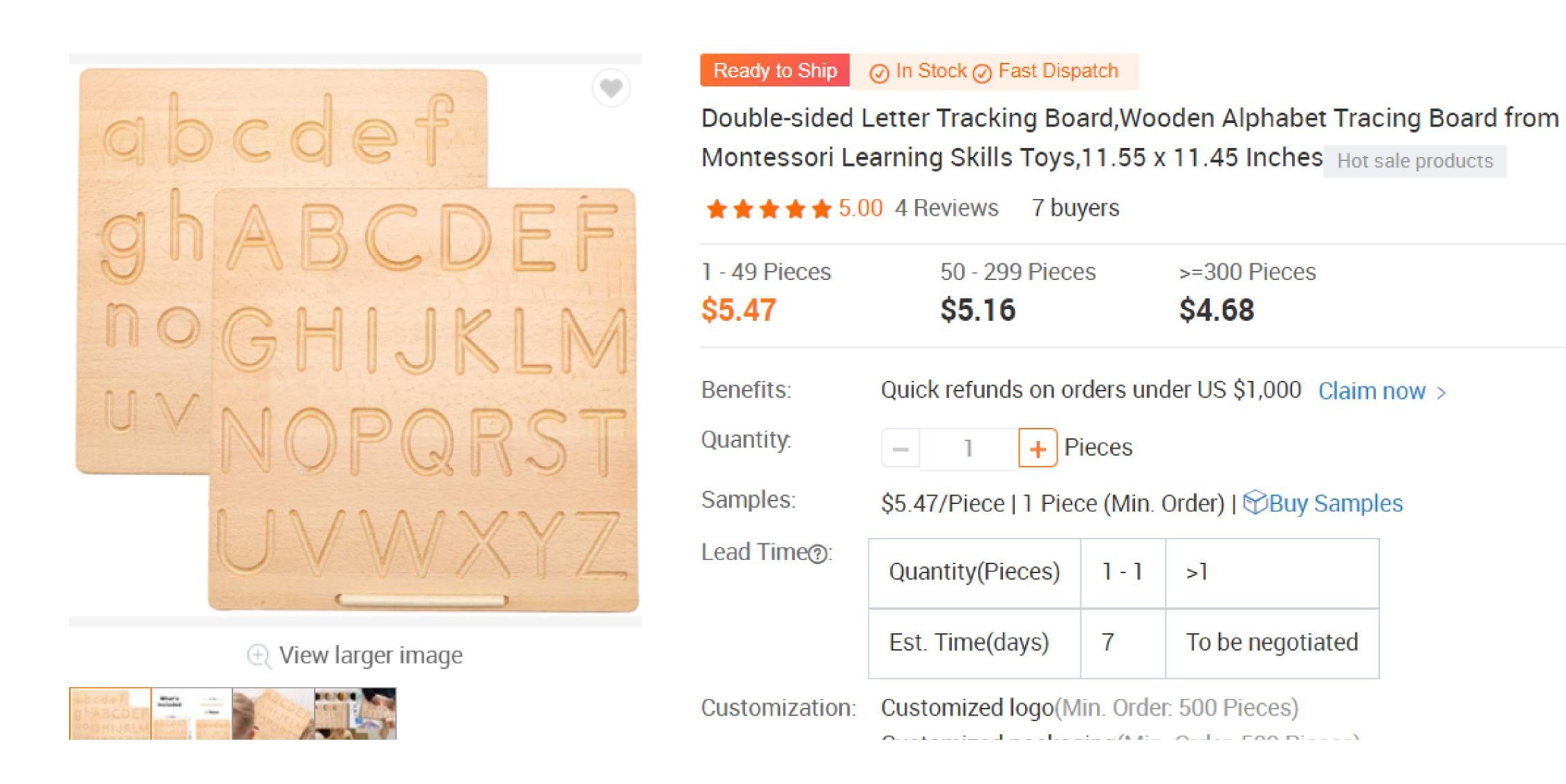
In Montessori, children practice syllable work in the context of poetry study.

CLUE: A random mat usually signals fake material.



Incorrect

The reason these incorrect pieces proliferate is because they are profitable to resell.



Numerals & Counters

Correct

Odd and even numbers become apparent as counters are arranged in rows of two.

Always use correct Montessori color schemes (never random ones)





Avoid Random Junk

Incorrect

Use only beads and cards with numerals (only)

Avoid random confusing junk



Colored Bead Stairs

Do you see the problem with the incorrect material?

The work has become a puzzle instead of a counting and comparison exercise.

The wooden frame deprives the child of the chance to count and order the beads by quantity, so they do not discover the difference in length by themselves.

Correct

Sensory & visual interaction with quantities as children handle, count, and position the beads.







Spindle Box

Correct



Incorrect


Never create a coloring project out of a math exercise.



Hundred Board: The Correct Format

Beware, beware...

Correct



A blank board with black numbers on white tiles.



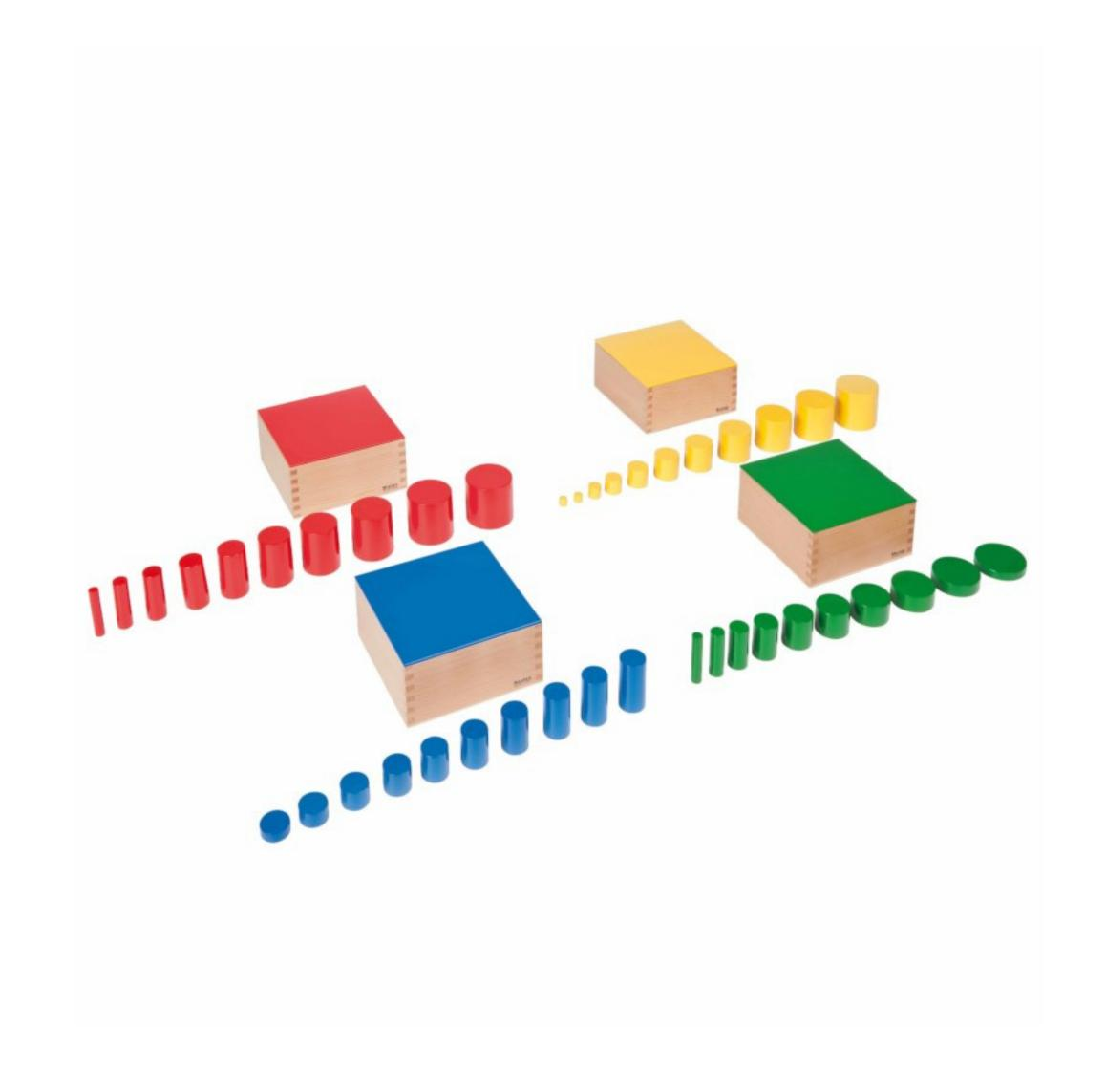
Sensorial Work Requires Tactile Interaction

Never substitute printed sheets for real Montessori equipment.

There are NO worksheets in Montessori.

Do you own them? Throw them away.

Correct






Knobbed Cylinders: Not Miniaturized, No Cards

Correct



10 pieces, 4 blocks, gradations of variance. No printed material.




Avoid Random Junk

Incorrect

Random junk is warning sign of a failing Montessori teacher.

If you are evaluating schools, this is a good indicator.



Shelf Mistake: Practical Life




Shelf Mistake: Language



Correct Shelf Display: Language

Classic, authentic Montessori materials and shelf layout



Correct Shelf Display: Sensorial

Classic, authentic Montessori materials and shelf layout

Final language shelf.

A sensorial shelf. Notice the math work on the back.



Shelf Mistake: Sensorial

Wooden Boxes do NOT equal Montessori



Correct Shelf Display: Sensorial


Classic, authentic Montessori materials and shelf layout



Correct Shelf Display: Art into Math Area

Junction of three curricular areas at a sunny window

Notice the modern heat pump, not dirty HVAC vents



Correct Shelf Display: Art into Math Area

Junction of three curricular areas and lots of movement space

The large windows are important



A Good Space for Movement

Home spaces should include gardening areas, too!





